

## Client Surveys Fiscal Year 2024

#### Mission:

Community Action of Southeast Iowa is dedicated to alleviating the conditions and causes of poverty by building partnerships and strengthening people through quality services.

Our **VISION** is for people in southeast lowa to have the opportunity to reach their maximum potential.

## 20+ Agency Programs

- Education
  - Head Start
  - Early Head Start
  - FaDSS
  - Preschool Scholarships
  - General Information & Referrals
  - Presentations
- Housing
  - LIHEAP
  - Weatherization
  - Rent/Homeless Assistance
  - Furnace Repair & Replace
  - Senior Home Repair
  - Disaster Assistance
  - Rent Reimbursement Form Assistance
- Nutrition
  - WIC
  - Food Pantries
- Other
  - Hygiene Assistance
  - Transportation Assistance
  - Small Grants





#### Is your life affected by economic hardship? We're here to help.

**Programs** may vary by center, have income guidelines, and may have limited funding available.

- Budget Counseling
- \* Children's Bed Program
- Clothing Assistance
- Disaster Assistance
- Early Head Start
- \* Emergency Rent and Utilities
- Employment Counseling
- \* Energy Crisis Assistance (Project Share)
- Family Development and Self Sufficiency Program (FaDSS)
- Food Pantry
- Furnace Repair and Replacement
- General Information and Referral
- \* Head Start

- \* Homeless Assistance
- Housing Assistance
- Hygiene Assistance
- \* Low Income Home Energy Assistance Program (LIHEAP)
- \* Preschool Scholarships
- \* Rent Reimbursement Form Assistance
- Senior Home Repair
- Transportation Assistance
- Utility Assistance
- Weatherization
- (WIC) Special Supplemental Nutrition Program for Women, Infants and Children

More details on our website or contact your local center.

#### **Community Action Centers**

Burlington, Mt Pleasant, Ft Madison, Keokuk Open weekdays 8:00 a.m. to 4:30 p.m. Columbus Junction open Tues & Wed, Mt Pleasant closed Wed

CAOFSEIA.ORG



Central Office 2850 Mount Pleasant, Suite 108 Burlington IA 52601 (319) 753-0193

Community Action of Southeast Iowa Programs are open to all eligible persons regardless of race, color, creed, national origin, religion, pregnancy, sex, gender identity, sexual orientation, age, physical or mental disability, genetic information, veteran's status, uniformed service, or any other characteristic protected by federal, state or local law. Sept 3 2024



- 4 County area
  - Des Moines, Henry, Lee, Louisa
- 2 additional
  - WIC, Preschool Scholarships
    - Washington & Muscatine



# Fiscal Year 2024 Client Satisfaction Survey Summarized Results





### Client Survey

- Yearly
- Available at centers
- WIC clinics
- Sent with home visitors
- Link in specialist's email
- Can be done online or mailed in
- Over the phone (when have volunteers)
- 490 total 3.5% of clients
  - 470 paper, 17 link, 3 QR Code



7	What are the greatest challenges your h	household is currently facing? Check all that apply
	you were <u>UNABLE</u> to get help with?   YE	ES DNO If YES, please list problems or needs:

□ Employment	□ Health Care Costs/Bills	□ Safety
□ Livable Wage Job	□ Budgeting	□ Legal Issues
□ Keeping a Job	□ Debt	□ Substance Use
□ Getting Food	□ Payday Loans	□ Abuse
□ Food Budgeting	☐ Housing	□ Finding Child Co

- □ Physical Health □ Transportation □ Paying For Child Care
  □ Mental Health □ Adult Education/Training □ Child Care During Hours Needed
- 9. How has Community Action made a difference in your life?

10. Date:	County you live in:
Information w	l be used by Community Action for planning and delivery of agency programs and services.

Thank you! Optional: Would you be willing to share your story? If yes, please provide:

Name/Fnone/Email: \_\_\_



#### **Basics**

Year	# Responses	% of Households
2024	490	7.4%
2023	392	5.8%
2022	341	5.3%
2021	329	5.5%

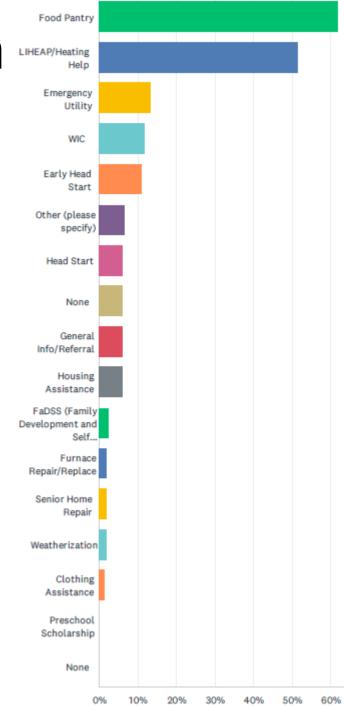
- 2024 County breakdown
  - Des Moines 28%
  - Henry 9%
  - Lee 43%
  - Louisa 17%
  - Other -3% = 15 responses





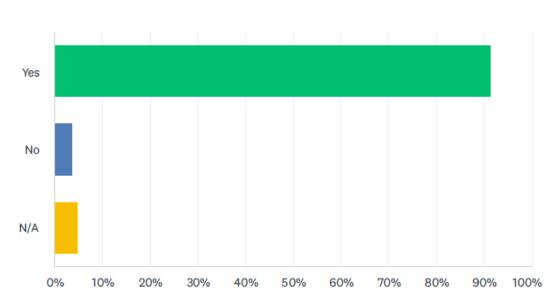
## Services received in the last 12 months

Food Pantry	61.84%
LIHEAP/Heating Help	51.63%
Emergency Utility	13.27%
WIC	11.63%
Early Head Start	11.02%
Other (please specify)	6.53%
Head Start	6.12%
None	6.12%
General Info/Referral	5.92%
Housing Assistance	5.92%
FaDSS (Family Development and Self Sufficiency)	2.24%
Furnace Repair/Replace	1.84%
Senior Home Repair	1.84%
Weatherization	1.84%
Clothing Assistance	1.43%
Preschool Scholarship	0.20%



#### Q2 I got the information and services I needed:



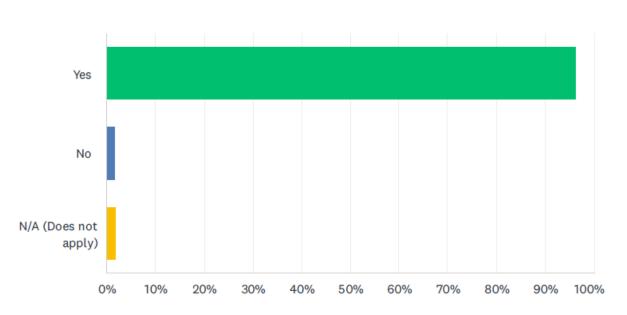


ANSWER CHOICES	RESPONSES
Yes	91.42% 426
No	3.65% 17
N/A	4.94% 23
TOTAL	466



#### Q4 I had a positive experience when receiving services:





ANSWER CHOICES	RESPONSES	
Yes	96.44% 461	1
No	1.67%	8
N/A (Does not apply)	1.88%	9
TOTAL	478	3



## What are the greatest challenges your household is currently facing?

(food budgeting)

6,

Budgeting

16 (12)

your household is currently facing?  *gold color identifies top 5 in each year								
Challenge	2016	2018	2019	2020	2021	2022	2023	
Getting Food	1	1	1	1	2	1	1	
Physical Health	2019-2023 Medical Care	13 Medical Access	11	11	13	-	-	
Debt	Credit Card Debt 7	Credit Card Debt <b>7</b>	2	6	5	3	2	

**Budgeting** 

**Employment** 

Transportation

Mental Health

Livable Wage Job

(2016/18 n/a)

Housing

Child Care

Health Care

Costs/Bills

## Additional service I would like Community Action to offer:

- MORE
- Home Repair
- Cleaning/housekeeping
- Air conditioning
- Communication/publicity



## Other Suggestions

- handyman to change light bulbs
- mental health
- food delivery
- tax help
- homeless shelter
- diapers
- gas cards
- health insurance
- medical supplies

- field trips
- car tags
- global warming
- community garden

• ice cream

pantry foods

staffing



## Problems or needs you were unable to get help with?

- Out of 80 responses:
  - 33 Housing related
  - 16 Bills of some kind
  - II Medical
  - 8 Transportation
  - 5 Food
  - Other









## **Not Everyone**

- Need extra help
- More assistance



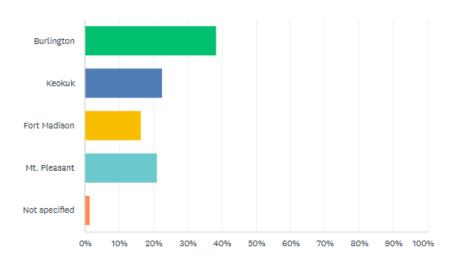
- Didn't qualify
- Out of funds
- No program





## Head Start Exit Survey 2023-2024 School Year

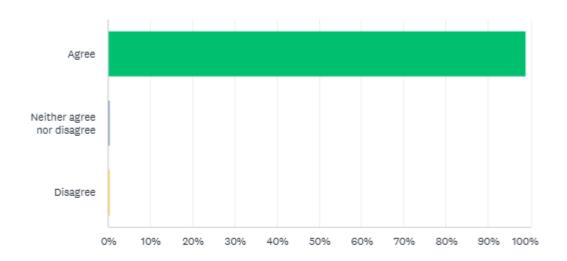
#### Location



ANSWER CHOICES	▼ RESPONSES	*
▼ Burlington	38.42%	73
▼ Keokuk	22.63%	43
▼ Fort Madison	16.32%	31
▼ Mt. Pleasant	21.05%	40
▼ Not specified	1.58%	3
TOTAL		190



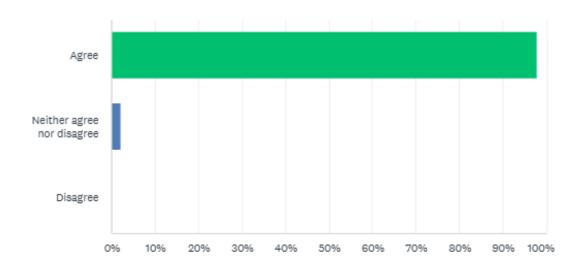
My overall experience to date has been a good one. My child liked coming to school and learned a lot.I would recommend the program to a family member or friend



ANSWER CHOICES	▼ RESPONSES	•
▼ Agree	98.95%	188
▼ Neither agree nor disagree	0.53%	1
▼ Disagree	0,53%	1
TOTAL		190



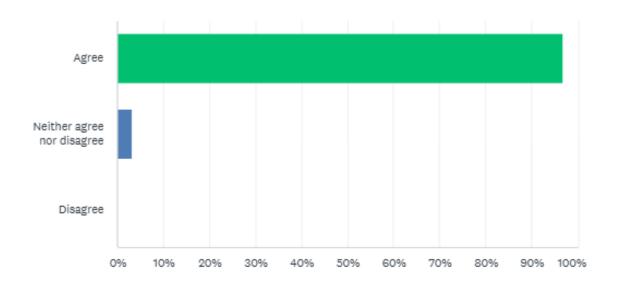
The program provided opportunities and support to my family as we worked to achieve our career, parenting and life goals.



ANSWER CHOICES	▼ RESPONSES	*
▼ Agree	97.89%	186
▼ Neither agree nor disagree	2.11%	4
▼ Disagree	0.00%	0
TOTAL		190



#### The program helped my family and helped to meet my family's needs.



ANSWER CHOICES	▼ RESPONSES	•
▼ Agree	96,84%	184
▼ Neither agree nor disagree	3.16%	6
▼ Disagree	0.00%	0
TOTAL		190





### Parent Responses

- Absolutely love the program! Open up to ALL families.
- Teachers and staff are wonderful!
- All the teachers were very pro-active and involved in making sure the kids progressed in learning. Very satisfied with Mallory and Kelsie!
- Community action has been/played a big role in my family's lives for 15 years and I absolutely look forward to continuing working with all staff.

### **Success Stories**

- YouTube Success Playlist
  - https://youtu.be/DMp-bZp83GU?si=Y6V-W73
- E-newsletter
  - https://caofseia.org/newsletter-sign-up/
- Facebook

https://www.facebook.com/CommunityActionofSoutheastlowa/

#### Successes

Community Action of Southeast Iowa - 1 / 5







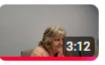
FaDSS Family Success Story-Arionna

Page Humphrey



Paint-A-Thon & Weatherization Testimonial

Community Action of Southeast Io ...



Success Story - Donna

Community Action of Southeast Io ...



Success Story - Derra

Community Action of Southeast Io ...



Success Story - Alivia

Community Action of Southeast Io ...



#### Overview

Self reporting information


Perception & experiences

Focus on what we're doing

Provide services with excellence

- More
- Top 5 Needs:
  - Getting Food
  - Physical Health
  - Mental Health
  - Transportation
  - Employment





More detailed reports available on our website or upon request.

Client Satisfaction Survey and responses = 72 pages

HS Survey = 14 pages

NIFCAP Client Demographic Reports

https://caofseia.org/about-us/reports/

Community.Action@caofseia.org

